



NDSU















www.ag.ndsu.edu/food

NDSUFEXTIENCE And the from Generation KNOWLEDGE >> CHANGING LIVES

EXTENSION

Upcoming Webinars

 March 26 - Tips and Tricks for Vegetable Production

- Susie Thompson, NDSU Department of Plant Sciences associate professor and potato breeder

April 2 - Plant Pathology 101: Common Plant Diseases

- Sam Markell, NDSU Department of Plant Pathology professor and interim department chair



NDSU

EXTENSION



- Please complete the short online survey that will be emailed to you after today's webinar. It will take just a couple minutes!
- Be sure to sign up for an opportunity to win a prize in the drawing. After submitting the survey, a form to fill out with your name/address will appear.

Acknowledgement: This project was supported by the U.S. Department of Agriculture's (USDA) Agricultural Marketing Service through SCBG24-246. Its contents are solely the responsibility of the authors and do not necessarily represent the official views of the USDA.







Pickling Safety

Cindy Brison, University of Nebraska Extension educator



NDSU EXTENSION

History of Pickling

NDSU

FXTENSION

- Pickling is an ancient food preservation technique that dates back thousands of years
- The practice has evolved over time
- Includes a variety of pickled foods made from produce, fish, meats, and eggs



What Can You Pickle

- Cucumbers—for best results use a pickling cucumber
 - Have thicker skins and smaller seeds and less water
 - Non-pickling varieties:
 European, English and slicing cucumbers

- Produce
- Relishes
- Pickled eggs
- Chutney--a condiment or spread that's made from fruits, vegetables, vinegar, sugar, and spices. It can be sweet, savory, or spicy, and can vary in texture from smooth to chunky

NDSL

Pickling Ingredients



NDSU

EXTENSION

Produce

NDSU

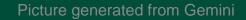
FXTENSION

Provides color, texture and flavor to pickles

- Freshly picked, firm produce
- Free from spoilage and nicks/dents
- Pickle within 24 hours of picking
- Wash all produce before using

- Weigh pickles for accuracy
- Size matters







Provides taste and prevents spoilage from most bacteria

- When pickling you **must** use 5% acidic vinegar
- Can use white distilled or cider vinegar
- Never dilute vinegar



- Avoid home-made vinegars—they have lower acidity levels
- Vinegar reduces the pH to a level that prevents the growth of bacteria that causes botulism



Provides taste and helps prevent spoilage

• Use canning/pickling salt



- Table salt may make your pickling brine cloudy because it contains iodine
- When fermenting avoid reduced sodium products as they may not allow proper fermentation (not recommended by the USDA)
- Use the correct amounts

FXTENSION



- Do not leave salt out of the recipe--it is critical to deter bacterial growth
- Some fresh pack pickles can be prepared with little or no salt.
 - Use a research-based recipe.







Contributes taste and plumps the pickles

- Not used in all recipes
- White or brown sugar
- Brown will produce a darker brine and different flavor





Water

NDSU

EXTENSION



- Covers pickles in brine while diluting the intense flavor of the vinegar
- Affects firmness
- Soft water is recommended
- Very hard water may cause dark or discolored pickles

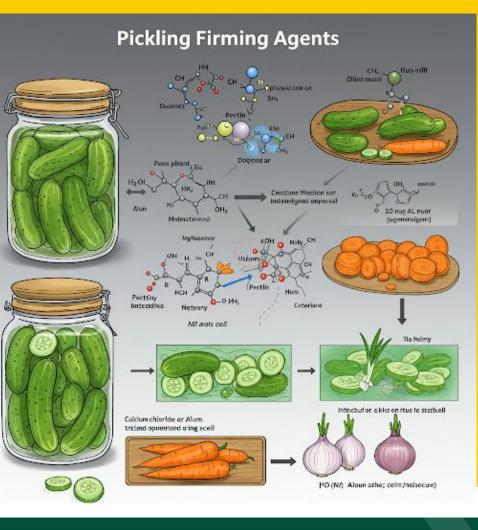


Contributes taste and flavors the vinegar

- Fresh, whole spices are the best
- Powdered can cause the brine to darken or get cloudy
- Follow directions for adding spices (in each jar versus in a cheesecloth in brine)
- Do not over add garlic
- Substitute 1 TBSP dill seed for 1 dill head



Firming Agents



NDSU

EXTENSION

Commercial Firming Agents

Calcium hydroxide (Pickling lime):

- PICKLING MIT WT. 02 (250)
- Use only food grade lime in the initial soak, measure too much can change the pH and lead to botulism
- Do not soak in aluminum containers
- Rinse and soak three times per the recipe


Calcium Chloride

- Ball and Mrs. Wages
- Follow the directions
- Add a small amount to each jar before sealing





Grape Leaves and Alum



FXTENSION

- Contains tannins to inhibit the enzyme that makes pickles soft
- Cutting off 1/16 of the blossom end has the same effect
- Alum—no longer recommended—can cause nausea and digestive distress

Other Recommendations

- Remove the blossom end of the cucumber—if you don't it releases an enzyme that softens your pickles
- Using soft water will help with firmness
- Refrigerating your pickles prior to opening can increase crispness
- Pasteurization--Process cucumber pickles for 30 minutes in water at 180°F. This process also prevents spoilage, but the water temperature should not fall below 180°F. Use a candy or jelly thermometer to check the water temperature.

Use an Up-to-Date Research-Based Recipe



NDSU



Picture from the National Center for Home Food

Preservation

Where to Find Recipes

- National Center for Home Food Preservation
- Ball Canning

FXTENSION

NDSU

Any Extension Office web
 page



- Follow the recipe
- The size of the pieces influences the heat penetration and processing times
- Use the correct processing times and adjust for altitude this is scientifically determined, and as altitude increases, the time must increase

Types of Pickles

Brined (fermented)

NDSU

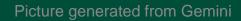
FXTENSION

- Usually brined 3-4 weeks, use a weight to keep produce under brine
- Can be stored in their original container 4-6 months in the fridge—remove scum and mold regularly
- Can be processed for longer storage.

Quick Pickles (unfermented)

- Pack in jars, add brine and process
- Store 4-5 weeks before consumption





Pickle Problems



NDSU

EXTENSION

https://extension.umn.edu/preserving-andpreparing/pickle-problems

Hollow pickles



- Too much time between harvesting and pickling. Should be done with in 24 hours of picking. If not, refrigerate.
- Poorly developed when growing, and they will float.
- If fermented or crock pickles, it could be improper curing.
- No cucumbers over 2 inches across—pickling solution will not penetrate.

Shriveling Pickles

- Too much salt, sugar or vinegar at the beginning of the pickling process—measure carefully.
- Whole or large pickles are more likely to shrivel.
- Overcooking, over-processing and old cucumbers could cause shriveling.
- Dry weather causes shriveling.







- Old cucumbers--pick in the cooler part of the day—hot cucumbers are limp
- Wash cucumber well, especially around the stem-can grow bacteria and cause a soft pickle
- Remove 1/16th of the blossom end to eliminate enzymes
- Soak in ice water 4-5 hours before pickling





Pickling Safety Tips



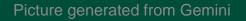
NDSU

EXTENSION

- No canning in the oven or multicooker or bathtub
- No open kettle preparation
- Use good sanitation practices
- Don't overcook the brine—can change the acid level and lose its ability to store pickles safely.
- Home canned foods can last 1- 1¹/₂ years
- Store jars with the rings off

EXTENSION





- Sterilize equipment and make sure your preparation area is clean and sanitary
- Use the appropriate head space in your jars, too much or too little make them unsafe
- Never alter the vinegar, food or water proportions
- Safe Changes and Substitutions to Tested Canning Recipes:

https://www.ndsu.edu/agriculture/sites/default/files/2024-03/fn2102.pdf



- Make sure your canning jars are in good shape—nothing with chips on the top or scrape marks inside the jar, as they may crack
- Canning jars only—no mayo jars
- Wash and sterilized if necessary
- Remove the air bubbles





Fermentation

- Transformation of raw ingredients into flavorful, preserved, and often nutritionally enhanced products
- Items: bread, cheese, kombucha, sauerkraut, beer and kimchi

https://nchfp.uga.edu/how/ferment






Subscribe to Our Food Preservation Newsletter

https://extension.missouri.edu/programs/food-preservation





Questions????





References:

https://nchfp.uga.edu/how/pickle/general-information-pickling/general-information-on-pickling/

https://www.ndsu.edu/agriculture/sites/default/files/2024-08/fn189.pdf

https://extension.umn.edu/preserving-and-preparing/pickling-basics

https://extension.psu.edu/prepare-for-pickling


https://www.rrc.k-state.edu/preservation/pickling.html

https://mfp.ucanr.edu/Resources_/Extension_Document_Library/Publications__Pickle_-_Ferment/

https://extension.umn.edu/cottage-food-safety-news/vacuum-sealing-mason-jars-are-theysafe-my-cottage-foods

https://extension.umn.edu/preserving-and-preparing/pickle-problems





In accordance with Federal law and U.S. Department of Apriculture (USDA) civil rights regulations and policies, this institution is prohibited from discriminating on the basis of race, color, national origin, sex, age, disability, and reprisal or retailation for prior civil rights activity. (Not all prohibited bases apply to all programs.)

Program information may be made available in languages other than English. Persons with disabilities who require alternative means of communication for program information (e.g., Braille large print, audiotape, and American Sign Language) should contact the responsible State or local Agency that administers the program or USDA's TARGET Center at (202) 720-2600 (voice and TTY) or contact USDA through the Federal Relay Service at (200) 877-8396.

To file a program discrimination complaint, a complainant should complete a Form AD 3027, USDA Program Discrimination Complaint Form, which can be obtained online, from any USDA office, by calling (866) 632-9992, or by writing a letter addressed to USDA. The letter must contain the complainant's name, address, telephone number, and a written description of the alleged discriminatory action in sufficient detail to inform the Assistant Secerary for Civil Rights (ASCR) about the nature and date of an alleged civil rights violation. The completed AD-3027 form or letter must be submitted to USDA by:

mail:

EXTENSION

U.S. Department of Agriculture Office of the Assistant Secretary for Civil Rights 1400 Independence Avenue, SW Washington, D.C. 20250-9410; or

fax: (833) 256-1665 or (202) 690-7442; email: program intake@usda.gov. This institution is an equal opportunity provider.

AD 475 A ... Annual Vision Section Adv 2019

Conforme a la ley federal y las políticos y regulaciones de derechos civiles del Departamento de Agricultura de los Estados Unidos (USOA), está institución tiene prohibido discriminar por motivos de raza, color, origen nacional, sexo, edad, decenpecidad, venganza o represada por actividades realizadas en el pasado relacionadas con los derachos civiles (no todos los principios de prohibición aplican a todos los programa).


La información del programa puede estar disponible en otros idiomas además del inglés. Las personas con discopacidades que requieran medios de comunicación alternativos para obtener información sobre el programa (por ejemplo, Brallis, tetra agrandada, grabación de audio y lenguaje de señas americano) deben comunicarse con la agencia estatal o local responsable que administra el programa o con el TARGET Centar del USDA a (2002) 720-2600 (voz y TTY) o comunicarse con el USDA a través del Sanicio Federal de Transmisión de Información al (2000) 877-8239.

Para presentar una queja por discriminación en el programa, el reclamante debe completar un formulario AD 3027, Formulario de queja por discriminación del programa del USCA, que se puede obtener en línea, en cualquer dícina del USDA, tamando al (806) 632-9992, o escribiendo uma carta dirigida al USCA. La carta debe contener el nombre, la dirección y el número de teléfono del reclamante, y una descripción escrita de la supuesta acción discriminatoria con suficiente dotale para informar al Subsecratorio de Derechos Civiles (ASCR, por sus algías en egiles) sobre la naturaleza y la fecha de la presenta violación de los directos civiles. La carta de la formulario AD-3027 completado debe envirens al USCA por medio de:

correo postal: U.S. Department of Agriculture Office of the Assistant Secretary for Civil Rights 1400 Independence Avenues. BW Washington, D.C. 20250-9410; o' fax: (830) 256-1665 o' (202) 600-7442;

correo electrónico: program intake@usda.gov. Esta institución ofrece igualdad de oportunidades.

Miche complementario all'ormatione AD 475 AJ Storbarto John 2010



NDSU EXTENSION